

# **CUTTING PLOTTER** CJ-AR Series

## CG-60AR/100AR/130AR

## "Stay sharp" More profit per cut



- Realizing a cut pressure of 550 g, which is the highest in the entry class, expanding the range of cuttable materials
- The maximum cutting speed is 105% of the previous model for greater productivity
- New lineup options for cardboard full cutting
- Easy to cut output from Windows plotter driver
- Equipped with an ID cut function, realizing efficient print & cut in seamless coordination with Mimaki's printers

### **Application**



### **Cardboard cutting**



Windows Compatible with a plotter driver

This smooth cutting is just like a multi-functional office printer outputting designs created using Word or Excel.

Dedicated software provided as standard



Compatible with Adobe Illustrator / CoreIDRAW Plug-in cutting software

Software for POP and shop interior designs using templates

## A cutting pressure of 550 g, which is the highest in its class, expands the range of cut materials

The highest-in-class cutting pressure enables the cutting of various materials such as sheets (e.g. PVC/fluorescent/reflective/rubber sheets) and the cutout of cardboard.

## Pursuit of basic cutting methods





Cutting while keeping the base paper uncut



### **Full cutting** The base paper can be also cut. enabling cutout from the sheet.



#### Half cutting

Since the base paper can be cut with its very small joints remaining, cutout of stickers is possible.

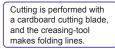
## Cardboard cutting is possible

Dedicated options enable cutting from ordinary paper and cardboard. Creation of paper crafts and packages is possible with this machine alone. \*1 \*2

Setting cardboard

attached to a cutting







\*1. Dedicated options: Sheet table, Cutting sheet, Blade for heavy paper, and Creasing tool \*2. Adaptable sizes: up to A3

Easy cutting using a Windows plotter driver

Drawing is possible using

data preparation software.

Easy cutting is possible,

general office printer.

Windows-compliant software

(e.g. Microsoft Word and Excel),

without the need for dedicated

just like outputting with using a

Installation of

a sheet table

#### | Various convenient functions

#### Over cutting and corner cutting

Over cutting and corner cutting of starting & ending points and other corners are possible, which prevents incomplete cutting

Over cutting O Corner cutting O

Starting point & ending point



Other than starting & ending points


\*There are the specified settings and restrictions on cutting conditions for "Full cut" and "Half cut" methods, so please refer to the operation manual for details.



## Split cut

Cut is performed by splitting a space larger than the sheet width or splitting long data in the X-axis (feed) direction and the Y-axis (width) direction to avoid cut position gap.

Since multiple register marks are automatically detected (read) and data are individually and automatically corrected, highly precise cutting



in the X and Y axis directions are individually corrected and cut correctly.


## Product specifications

Item		CG-60AR	CG-100AR	CG-130AR	
Applicable media width		90 - 740 mm (3.5"-29.1")	90 - 1,250 mm (3.5"- 49.2")	90 - 1,550 mm (3.5"-61.0")	
Cuttable area*1		606 mm × 51 m (23.9"×167.3")	1,070 mm × 51 m (42.1"×167.3")	1,370 mm × 51 m (53.9" ×167.3")	
Maximum speed		Cutting: 73 cm/s 45° direction: 103 cm/s			
Settable speeds		1 - 10 cm/s (1 cm/s step adjustment), 10 - 73 cm/s (5 cm/s step adjustment)			
Mechanical resolution		X-axis: 2.5 μm, Y-axis: 5 μm			
Program step		25, 10 μm (MGL-IIc) / 100, 50 μm (MGL-Ic1)			
Repetition accuracy*2		0.2 mm / 2 m			
Accuracy guarantee range		586 mm × 2 m	1,050 mm × 2 m	1,350 mm × 2 m	
Maximum pressure		550 g			
Set pressure	Cutter	10 - 20 g (2g step), 20 - 100 g (5 g step), 100 - 550 g (10 g step)			
	Pen	10 - 20 g (2g step), 20 - 100 g (5 g step), 100 - 150 g (10 g step)			
produce	Creasing tool (option)	10 - 20 g (2g step), 20 - 100 g (5 g step), 100 - 550 g (10 g step)			
Applicable (cuttable) media <sup>*3</sup> *4		PVC sheet (0.25 mm thick or less; laminated), rubber sheet,			
		fluorescent sheet and reflective sheet			
		Cardboard (used in combination with an optional sheet table)			
Usable tools*5		Eccentric cutter, commercially available ball-point pen, Creasing tool (option)			
Commands*6		MGL-IIc / Ic1			
Interface		USB, RS-232C, Ethernet			
Receive buffer capacity		About 27 MB as standard (17 MB when sorting is effective)			
Operational environment		Temperature: 5 to 35°C; Humidity: 35 to 75% Rh (without condensation)			
Power supply  Humidity: 35 to 75% Rh (without conde					
Power con	. ,	168W or less	228W or less		
Dimensions (W × D × H)		1,010 × 355 × 355 mm (39.8"× 14.0"× 14.0")	1,510 × 580 × 1,160 mm (59.4" × 22.8" × 45.7")		
		1,010 × 580 × 1,160 mm (39.8"× 22.8"× 45.7") (with the stand)			
Weight		17 kg (37.5 lb)	35 kg (77.2 lb)	43 kg (94.8 lb)	
		27 kg (59.5 lb) (with the stand)			
Stand		Options	Standard	equipment	

- \*1. Feed length is limited depending on the software used
- The accuracy depends on Minask-designated media, cutter blade and cutting conditions. See the operation manual for details
   For hoursecont and reflective sheets, use the blade dedicated to each material.
   Hink cardboard may reduce cut quality and precision.
- \*5. Use a commercially available ball-point pen with dia. 8-9 mm and without protrusion nor taper on the clamp position.
  \*6. During the use of USB or Ethernet connection, ESC-based MGL-IIc commands are unavailable.

#### Continuous register mark detection

is possible even for long continuous data.



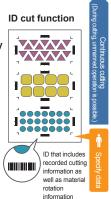
Multiple imposition data sequentially positioned

## Equipped with an ID cut function, realizing efficient print & cut

"ID cut" is a function for automatically cutting data included in an ID simply by scanning the ID register marks output by Mimaki's optionally available printer'3. Data transmission from the PC is completed with one-time operation, which drastically saves labor for print & cut and enhances work efficiency.

\*3. Compatible with the JV300Plus Series and the JV/UJV100 Series





## Supplies and options

Item	Qty	Item No.
Standard blade for vinyl	3	SPB-0030
Blade for vinyl	3	SPB-0001
Blade for small character	3	SPB-0003
Blade for reflective sheet	2	SPB-0006
Blade for fluorescent sheet	3	SPB-0007
Blade set (rubber sheet)	3	SPB-0084
Blade for heavy paper	3	SPB-0092
Cutter holder	1	SPA-0329
Pen adapter	1	SPA-0169
Pen adapter (spare lead)	1	SPA-0183
Refill lead for Mitsubishi ball-point pen	10	SPC-0726
Cutting sheet	2	SPC-0888
Sheet basket 60	1	OPT-C0234
Sheet basket 100	1	OPT-C0232
Sheet basket 130	1	OPT-C0233
Stand for CG-60	1	OPT-C0241
Sheet table	1	OPT-C0242
Creasing tool	1	OPT-C0243

